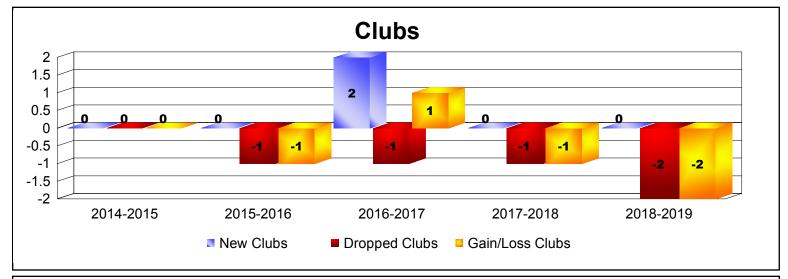
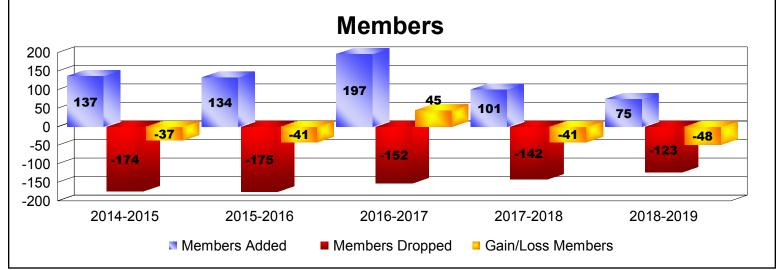
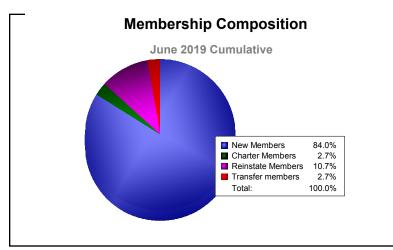
District 33 Y

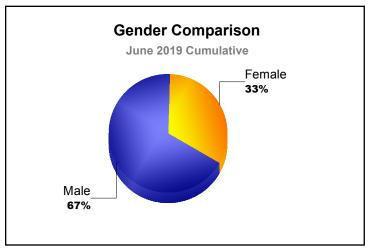
As of June 2019 Cumulative

Year	New Clubs	Dropped Clubs	Gain/ Loss Clubs	New Members	Charter Members	Reinstate Members	Transfer Members	Total Member Added	Total Members Dropped	Gain/ Loss Members
2014-2015	0	0	0	124	0	10	3	137	-174	-37
2015-2016	0	-1	-1	126	1	5	2	134	-175	-41
2016-2017	2	-1	1	101	68	23	5	197	-152	45
2017-2018	0	-1	-1	93	2	3	3	101	-142	-41
2018-2019	0	-2	-2	63	2	8	2	75	-123	-48
Average	0	-1	-1	101	15	10	3	129	-153	-24









MBR0065 Page 1 of 1 10/3/2019 3:11:29PM